

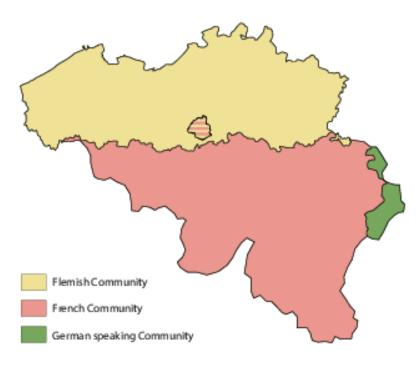
Table of contents



BELGIUM FEDERAL STRUCTURE Part. I
WALLONIA KEY COMPETENCIES Part. II
BUDGET FIGURES & DEBT MANAGEMENT Part. III
WALLONIA'S THEMATIC BONDS Part. IV
TIMELINE BOND ISSUANCES Part. V



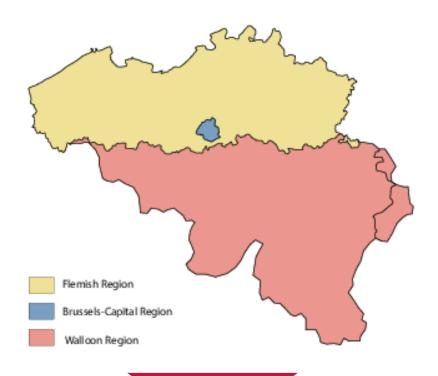






Communities Operating Framework

- Education
- o Culture
- Sport





Regions Operating Framework

- Territory
- Economy
- Social Services
- Local Authorities





450 km of waterways



56,600 km of roads



1,605 km of railway network



2 airports (Charleroi, Liège)



3.71 million inhabitants (31.4% of Belgium)

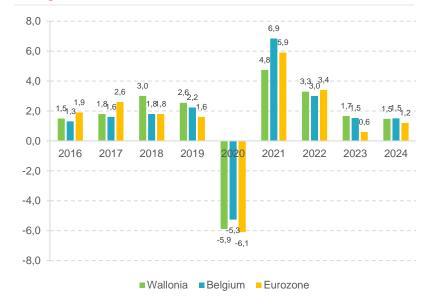


16,901 km² (55.1% of Belgian territory)



French speaking
German speaking

GDP growth rate evolution 2019-2024



(Source : IWEPS)
*Data for 2023 and 2024 are approximations and forecasts

Wallonia in Europe





1

The Sixth State Reform (2014)

AUTONOMY EMPOWERMENT The Sixth State Reform enhances the fiscal autonomy of the federated entities and transfers the majority of powers from the federal level to the regional / community levels.

- Increased fiscal autonomy: regional personal income tax (IPP regional) and fiscal expenses (ex: mortgage credits).
- <u>List of new transferred powers</u>: family benefits, healthcare, labour market, road safety, tenancy regulation, driving education, technical inspection, houses of justice.

2

Special Finance Act (1989, 1993, 2014)

> STATE FINANCIAL GUARANTEE

- Article 49 of the <u>Special Finance Act</u> organizes and supervises the delegation of debt management in the federated entities. For example, the role of CSF (Conseil Supérieur des Finances) is to evaluate the financial plans of the federated entities, to formulate recommendations and in some cases to decide to cap the entity's lending capacity.
- Article 54 §2 of the *Special Finance Act* specifies that in case of an insufficient payment or in the event of delay of payment by the federal state, <u>the</u> <u>Communities and the Regions can contract a loan guaranteed by the Federal State</u> and interest costs are taken on by the Federal State.



WALLONIA KEY COMPETENCIES



Part. II

Wallonia - Regional competencies





Equipment and Transport

Mobility - Waterways - Sport Facilities - Heritage



Natural Ressources

Environment - Water - Agriculture - Conservation of Nature



Quality of Life

Town and Country Planning - Housing - Integration of Disabled People - Social Action - Health - Energy - Rural Renovation - Waste



Local Authorities

Municipalities - Provinces - School Buildings - Public Center for Social Assistance



Economic Activities

Economy - Employment & Professional Training - Foreign Trade - International Relationships - Development Cooperation - Research - Technologies - Tourism - EU Structural Funds



Parliament of Wallonia

The legislative assembly of Wallonia is composed of 75 members who are directly elected by universal suffrage for a five year term.

They sit in plenary sessions and in committees with the aim to:

- Adopt decrees (<u>regional laws</u>);
- Express positions (resolutions) on social issues;
- □ **Exercise supervision** over the Government (through questions).

Government of Wallonia

The Government is led by the Minister-President, currently supported by 7 ministers, each in charge of several domains of activity.

In order to execute its missions, the Government delegates the operational activities to:

- □ **SPW** (Service Public de Wallonie) the regional administration.
- **UAP** (Unités d'Administration Publiques wallonne) a number of Public Administration Units.

Wallonie

Government Cells



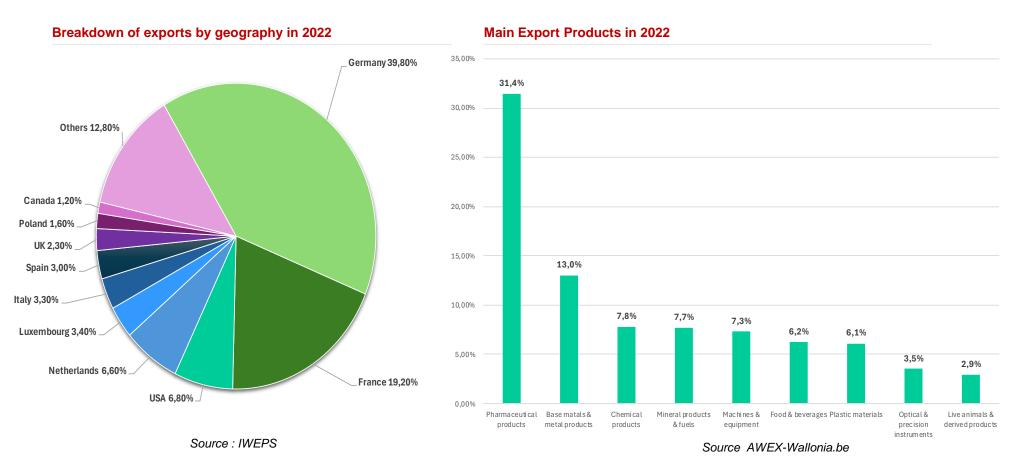


Wallonia Services Entities (SPW - UAP) **SPW General Secretary SPW Digital SPW Mobility & Infrastructure SPW Agriculture, Natural Resources & Environment** SPW Territory, Housing, Heritage & Energy **SPW Interior & Social Action** SPW Economy, Employment & Research **SPW Finance**



Wallonia – Commercial dynamics





Wallonia – A world of openness

- Wallonia is a region that is naturally open to the world, a place where languages and cultures meet, with a young, internationally mobile and increasingly multilingual population
- Fastest growing economic sectors : Mineral products & fuels, Food & Beverage, Live animals & derived product.



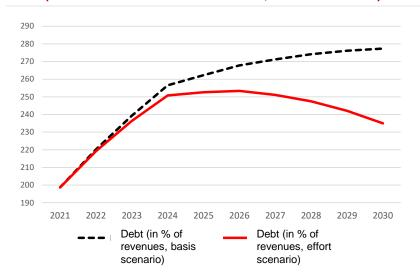
Debt Sustainability Committee



- Launched in January 2021: COVID-19 impact on public finances.
- Contribute to the definition of a multi-annual budgetary path that :
 - Allows for economic recovery;
 - Guarantees the Region's public service missions;
 - Maintains a sustainable level of debt.

Impact on the debt ratio of an annual structural effort of 1% of total revenues until 2030





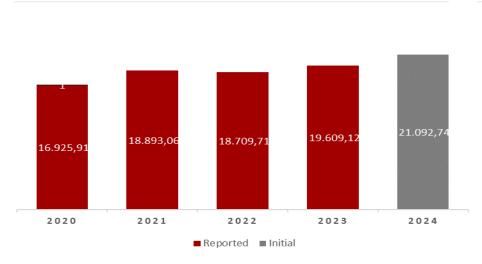
Walloon Government undertakings

- Continuous monitoring of debt dynamics.
- Strengthen the integrated management of cash holdings and direct and indirect debt.
- □ Structural deficit reduction effort equivalent to 1% of revenues (about 150 million cumulative year on year) until 2030.
- □ Stabilization of the debt/revenue ratio from 2025, and reduction thereafter.

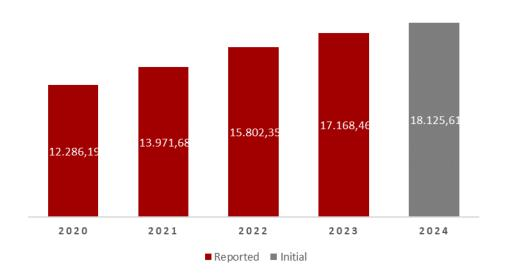
Focus on Wallonia Budget Figures



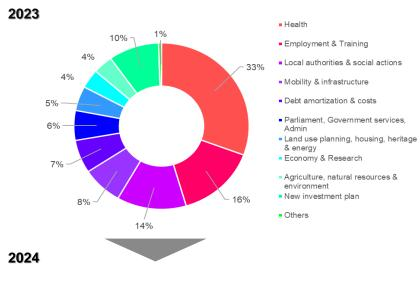
Total Expenditure evolution (€ million)

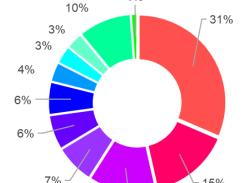


Total Revenue evolution (€ million)



Expenditures breakdown by source (2023-2024)





13%

1%

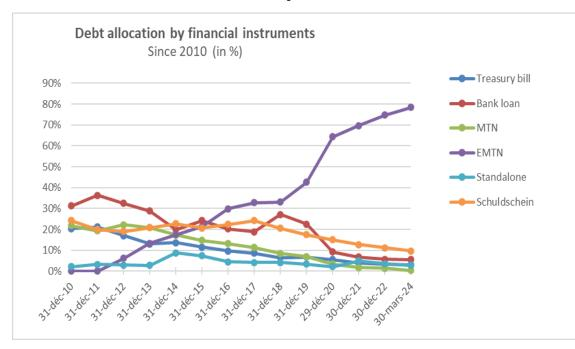
- Health
- Employment & Training
- Local authorities & social actions
- Mobility & infrastructure
- Debt amortization & costs
- Parliament, Government services, Admin
- Land use planning, housing, heritage & energy
- heritage & energy Economy & Research
- Agriculture, natural resources & environment
- New investment plan
- Others

Robust liquidity position - Strong debt and treasury management



OVERAL REGIONAL DEBT (€ million)	31 Dec 2019	31 Dec 2020	31 Dec 2021	31 Dec 2022	31 Dec 2023	31 Mar 2024
Direct Debt (1)	-10,839.75	-15,536.43	-18,842.56	-21,442.43	-23,536.91	-25,142.37
External Debt (SPABS + SWDE + FADELS) (2)	-1,105.59	-1,105.58	-1,105.57	-1,025.57	-945.56	-945.56
Long-Term Regional Debt (3) = (1) + (2)	-11,945.34	-16,642.01	-19,948.13	-22,467.99	-24,482.47	-26,087.94
Short-Term Regional Debt (4)	-879.00	-917.50	-806.00	-716.50	-805.00	-805.00
OUTSTANDING DIRECT DEBT (5) = (3)+(4)	-12,824.34	-17,559.51	-20,754.13	-23,184.49	-25,287.47	-26,892.94
Regional Cash Balance (6)	870.61	2,556.33	3,599.50	4,459.15	3,342.97	3,303.02
OUTSTANDING NET BALANCE (7) = (5)+(6)	-11,953.73	-15,003.18	-17,154.63	-18,725.5	-21,944.50	-23,589.92

- SPABS: Société Publique d'Admnistration des Bâtiments Scolaires
- SWDE: Société Wallonne des Eaux
- · FADELS: Fonds d'Amortissement des Dettes du Logement Social

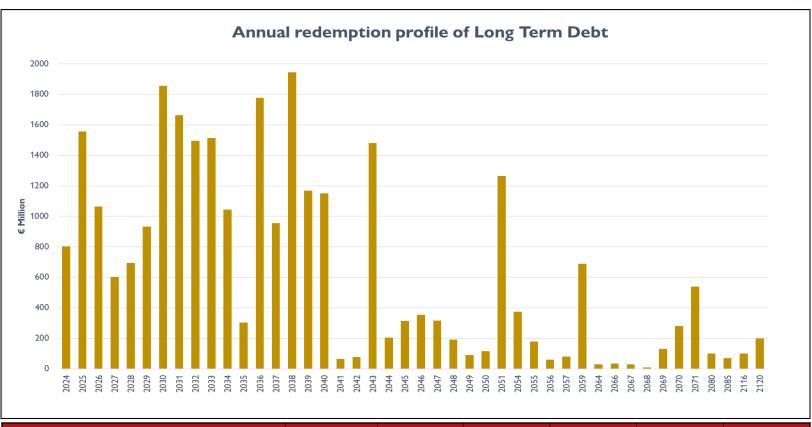


Wallonia has secured and committed facilities that allow fast and continuous access to capital markets

- one European Medium-Term Notes program (EMTN);
- two Medium-Term Notes programs (MTN).

Outstanding Debt - Annual redemption profile and Ratios





REGIONAL DEBT - KEY RATIOS	31 Dec 2019	31 Dec 2020	31 Dec 2021	31 Dec 2022	31 Dec 2023	31 Mar 2024
Outstanding short term debt	-879.00	-917.50	-806.00	-716.50	-805.00	-805.00
Outstanding long term debt	-11,945.34	-16,642.01	-19,948.13	-22,467.99	-24,482.47	-26,482.47
Regional cash balance	870.61	2,556.33	3,599.50	4,459.15	3,342.97	3,303.02
NET OUTSTANDING DEBT (€ million)	-11,953.73	-15,003.18	-17,154.63	-18,725.35	-21,944.50	-23,589.92
Implicite rate of LT debt (all in)	2.04%	1.61%	1.51%	1.34%	1.49%	/
Average life span of LT debt (years)	17.95	19.81	19.93	20.42	21.03	21.12
Fixed rate ratio of LT debt	87.48%	90.58%	93.73%	94.99%	95,99%	96.20%
Duration of LT debt (years)	10.54	13.84	13.27	11.80	11.50	11.27

2024 Funding Needs



The adjusted funding needs are about EUR 3.813 billion. This is due, among other things, to the expenses related to the Walloon Recovery Plan representing EUR 1.9 billion of the 2024 budget. However, the estimated pre-financing achieved in 2023 and the underspending in the 2024 budget give the possibility to reduce the financing requirements for 2024. In addition, loans from the EIB which will be negotiated at favorable conditions for the Region, reduce the debt burden for the coming years. Additionally, the Region has set itself the objective of limiting the amount financed on the financial markets to EUR 2.5 billion.

FUNDING PLAN 2024 (€ million)					
Amortizations	-845.79				
Funding gap (adjusted)	-2,967.13				
ADJUSTED FUNDING NEEDS	-3,812.92				
Budget buffer (2024)	609.00				
EIB loan (2024 part)	275.00				
2023 Pre-financing (estimation)	500.00				
FUNDING COMPLETED IN 2024	1,769.50				
EMTN	1,759.50				
Private placement	259.50				
Benchmark	1,500.00				
MTN	0.00				
Private placement	0.00				
Commercial paper	0.00				
Schuldschein	10.00				
2024 FUNDING NEEDS	-659.42				

OUTSTANDING OPERATIONS & RATIOS – 27 May 24					
Number of deals	8				
Weighted average rate (all-in)	3.446%				
Average life span (years)	15.35				
Weighted average duration (years)	11.54				
Weighted average spread vs OLO (all-in)	44.77				
Fixed rate ratio	98,87%				

Key ratings considerations



Financial Rating

Moody's

Last credit opinion update: December 2023

Long Term Rating: A3 – Stable Outlook

Prime-2 short-term rating of its Treasury notes

Credit Strengths

- ▲ Mature and robust legislative background with well-defined responsibilities amid a complex Belgian institutional system
- ▲ Sophisticated but prudent debt management underpins unquestioned market access
- ▲ Revenue flexibility is supportive of the Region's credit profile

Credit Challenges

- ▼ The region's debt burden will remain very high on the back of recurring financing deficits
- ▼ An economy which compares unfavorably with national and European peers

Non-Financial Rating



Date of report: April 2018 ESG rating: 55/100

- Région wallonne ranks 4th out of 30 among European Local Authorities sector
- □ Région wallonne demonstrates a consistent performance, with scores above the sector average in all six assessed domains
- ▲ The local authority's performance is ranked advanced in Community Development and good in four other domains: Environment, Human Resources, Human Rights and Governance
- ▼ The performance in Procurement and Services is only *limited*



WALLONIA'S THEMATIC BONDS



Governance

Part. IV

Part. IV

Région wallonne – Sustainability & Social Bonds Milestones



As part of the Belgian Federal State, Région wallonne is partaking in the Belgian climate plan, in-line with the shared European ambitions.

July 2012

✓ Creation of a Sustainable Development Department by the Walloon Government

April 2018 ✓ Vigeo attributes the score of 55/100 to Région wallonne, ranking the region in the 4th position (out of 30) among European local authorities

April 2019

- ✓ Publication of Sustainability Bond framework, validated by the Second Party Opinion (SPO) provided by Vigeo Eiris, and fully compliant with ICMA green bond principles, social bond principles and sustainability bond guidelines
- ✓ Inaugural Sustainability Bond Issuance (40% Green 60% Social)

April 2020 ✓ Second Sustainability Bond Issuance (48% Green – 52% Social)

May 2020

- ✓ Inaugural Social Bond Issuance
- ✓ Extension of eligible expenditures to finance dedicated 2020 measures against COVID-19 pandemic and related socio-economic crisis.

2020 onwards

- ✓ Finetuning of current framework to accommodate new EU Taxonomy and EU Green Bond Standards
- ✓ September 2020 : publication of the fist 2019 Sustainability Bond budget allocation report and impact reports

2021

- ✓ Publication of the Framework and SPO update
- ✓ February: Région Wallonne issued a Social bond

2023

✓ June: Inaugural Green Bond Issuance

2024

✓ February: Région Wallonne issued a Social bond dedicated to the construction of hospitals, training, accommodation for the elderly, family allowances and the renovation of accommodation for the disabled.

Part. IV

Wallonia Sustainable Development Strategy



Wallonia is committed to a sustainable development approach and to achieving the 17 SDGs. Since 2013, it has implemented three successive sustainable development strategies which have served as frameworks to encourage initiatives in this area by all Walloon actors - public and private. To support and accompany these actors in their transition towards sustainable development, the Region offers, among other things, tools on the 17 SDGs and has launched, since 2020, "personalized coaching" for organizations of various kinds.

First Walloon Sustainable Development Strategy (November 2013)

Wallonia adopted a **legal basis for promoting sustainable development**. This decree defines the concept of a sustainable development strategy as: "a document of orientation and actions aiming to encourage initiative and coherence in terms of sustainable development in the public policies of the Walloon Region, (...)". It also provides that each new Walloon government should draw up its own strategy, thus setting its priorities in terms of sustainable development.

Second Walloon Sustainable Development Strategy (July 2016)

The aim is to **build a society that is more respectful of people and the environment**. With 2050 as the horizon, it corresponds to a Wallonia in which citizens will be able to satisfy their needs and enjoy a quality life without affecting the needs and quality of life of the inhabitants of other parts of the world and without mortgaging economic, human and natural resources for future generations. The action plan brings together around 100 actions to make consumption and production patterns more sustainable in 3 priority areas (food, energy and resources).

Third Walloon Sustainable Development Strategy (September 2022)

Commitment of all the Ministers of the Government to accelerate the implementation of the Global Agenda for Sustainable Development by 2030 and its 17 Sustainable Development Goals in Wallonia. The aim is to mobilize all Walloon stakeholders throughout 89 quantified objectives which are monitored with 91 indicators to evaluate progress. 16 transversal actions are therefore adopted by different groups of actors: local authorities, businesses and young people.

The Walloon Recovery Plan



What is the Walloon Recovery Plan?

With a total budget over 7,000 million EUR from 2021 to 2026, the Walloon Recovery Plan includes 417 projects that should enable the Walloon Region to respond to current social, economic, and environmental issues as well as to the impacts of the various crises (in particular the COVID-19 crisis and the 2021 floods).

Structuration by theme:

- □ Getting out of precariousness (915.48 million EUR).
- □ Economic and industrial policy (1,740.77 million EUR).
- □ Energy transition (3,535.39 million EUR).
- □ Training (645.94 million EUR).
- Cross-cutting (projects that do not fall under one of the 4 specific themes but contribute to the success of the to the success of the Plan in a cross-cutting manner) (196.46 million EUR).

Structuration by category:

- Projects classified as PAP (Priority Action Program): priority projects targeted in the agreement with the Walloon social and environmental partners (2,574.02 million EUR).
- EU-funded projects under the National Recovery and Resilience Plan (NRRP) (1,859.09 million EUR).
- Prerequisite projects: considered as prerequisites for the success of the Priority Action Program (38.89 million EUR).
- □ Projects outside the NRRP and the agreement between the Walloon Government and the social and environmental partners (2,702.92 million EUR).

Sustainability Bond Framework overview



- The framework is aligned with ICMA, Green Bond Principles, Social Bond Principles and Sustainability Bond Guidelines (2021 edition)
- Initial versions of the Framework and Second Party Opinion are available on Wallonia website
 - https://finances.wallonie.be/files/budget/20210625-Framework-EN-1.pdf
 - https://finances.wallonie.be/files/budget/20210712_v.e_wallonie_spo_final.pdf



Reporting	□ An independent auditor (EY) is appointed by Région Wallonne to ensure that the (re)allocation of net proceeds and the reporting commitments are compliant with the Framework and avoid any double accounting in this programmatic approach across the various issuances and budget exercises
	□ Annually until full allocation
	□ Budget allocation and impact report
7,0000.0	□ In order to avoid any possible double counting, the Committee will make sure that only expenditures net of any EU programs, Belgian Federal State grants, or other revenues earmarked for specific purposes, are eligible
Management of Proceeds	 Tracking the allocation of the bond proceeds will be done by an operational team reporting to the Sustainability Bond Committee. Eligible Green and Social Expenditures are related to the current year (Current Expenditures) and the previous year (Recen Expenditures)
Process for Project Evaluation and Selection	 The selection of Eligible Green and Social Expenditures is annually managed and approved by the Sustainability Bond Committee (Inter-Ministerial working group) Each time required, the Committee will request expertise support from Walloon administration (SPW) and public agencies (UAP) in charge of key environmental and/or social expenditures The Committee is responsible for i) selecting and reviewing the pool of Eligible Green & Social Expenditures, ii) validating the effective disbursed amounts of Eligible Expenditures at the end of each fiscal year, iii) updating the framework (when necessary) & iv) deciding for new issuances under the framework
Use of Proceeds	 Eligible Green and Social Expenditures related to a large number of assets, in line with the role of the Region, and targeting different beneficiaries: public entities, companies, communities, households and individuals Six Eligible Green Categories: Renewable Energy, Energy Efficiency & Low Carbon Buildings, Sustainable Mobility, Sustainable Food & Consumption, Pollution Prevention and Control and Protection of Resources, Land and Biodiversity Four Eligible Social Categories: Education and Employment Promotion, Socioeconomic Advancement and Empowerment, Affordable Housing and Access to Essential Services and Basic Public Infrastructure Investment expenditures, operating expenditures, tax expenditures and R&D are eligible Nuclear and armament activities will all be excluded, without any exception.

Focus on May 2024 issuance



Context

- □ After overcoming a number of crisis in past recent years, like Europe and Belgium, Wallonia is preparing for the elections in June 2024. In particular, in Belgium and in the 3 Regions of the country, citizens are preparing to vote at 4 levels of power:
 - European elections;
 - Federal elections;
 - Regional elections;
 - And in October at the local elections
- □ The purpose of this issue is to finance current social expenditure

Wallonia's ambitions

- □ In view of the success of the last sustainable, social and green issues, Wallonia wishes to become a recurrent issuer.
- Depending on the evolution of its investment plans in its priority missions: employment, social protection, health, housing, sustainable mobility, energy, fight against climate change and environmental protection.
- Ecological and social investments remain at the heart of the region's competences.
- Wallonia favors a social format, mainly dedicated to the construction of hospitals, training, accommodation for the elderly, family allowances and the renovation of accommodation for the disabled. The care of the elderly, the adaptability of accommodation institutions and training for young people are key measures that will also be included in the eligible expenditure.
- The beneficiaries of the earmarking of funds will therefore mainly be senior citizens over 65 years of age domiciled in the Walloon region and of Belgian nationality, Belgian citizens in a situation of disability, patients in need of hospitalization, vulnerable families and the unemployed registered as jobseekers, regardless of age or gender.

Breakdown of social expenditure by category of Wallonia's issue

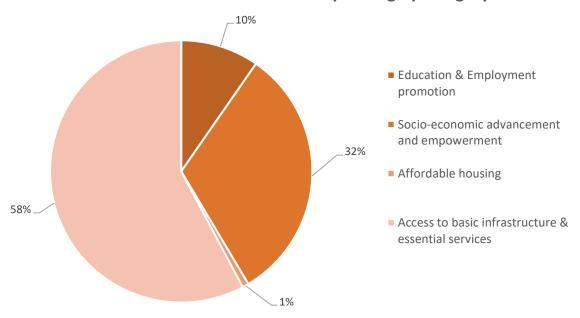


The Waloon region will issue a social bond dedicated to Education & Employment promotion, Socio-economic advancement and empowerment and Access

to basic infrastructure & essential services

The funds will be allocated to finance recurent projects as part of the 2024 budget

Theoretical breakdown of social spending by category





Part. V



SUSTAINABILITY, SOCIAL & GREEN BONDS

	WALLOO 0.250%	WALLOO 1.250%	WALLOO 0.500% WALLOO 1.250% WALLOO 1.050%		WALLOO 3.250% WALLOO 3.500% WALLOO 3.750%			WALLOO 3.000% WALLOO 3.500%		
THEMATIC ISSUES	SUSTAINABILITY 2026 Bond (7y)	SUSTAINABILITY 2034 Bond (15y)	SUSTAINABILITY 2030 Bond (10y)	SUSTAINABILITY 2034 Bond Tap	SOCIAL 2040 Bond (20y)	SOCIAL 2033 Bond (10y)	SOCIAL 2043 Bond (20y)	GREEN 2043 Bond (20y)	SOCIAL 2030 Bond (6y)	SOCIAL 2043 Bond (19y)
ISIN	BE6313645127	BE6313647149	BE0001795492	BE6313647149	BE0002709906	BE0002922038	BE0002923044	BE0002923044	BE0390103662	BE0002923044
Amount	€ 500 million	€ 500 million	€ 500 million	€ 200 million	€ 1 000 million	€ 1 000 million	€ 500 million	€ 700 million	€ 700 million	€ 800 million
Launch Date	25 th April 2019	25 th April 2019	1 st April 2020	1 st April 2020	28 th May 2020	9 th Feb. 2023	9 th Feb. 2023	21 st June 2023	30 th Jan. 2024	30 th Jan. 2024
Maturity Date	3 rd May 2026	3 rd May 2034	8 th April 2030	3 rd May 2034	22 nd June 2040	22 nd May 2026	15 th March 2043	22 nd April 2039	6 th May 2030	15 th March 2043
Coupon	0.250%	1.250%	0.500%	1.250%	1.050%	3.250%	3.500%	3.750%	3.000%	3.500%
Rate (all-in)	0.382%	1.265%	0.540%	0.797%	1.118%	3.376%	3.632%	3.786%	3.052%	3.714%
Spread vs OLO (all-in)	OLO + 32.3 bps	OLO + 37.6 bps	OLO + 47 bps	OLO + 50 bps	OLO + 56.4 bps	OLO + 45.9 bps	OLO + 46.65 bps	OLO + 45.7 bps	OLO + 47.5 bps	OLO + 44.8 bps
	Total in 2019 : € 1 000 million Total in 2020 : € 1 700 million		Total in 2023 : € 2 200 million			Q1 2024 : € :	1 500 million			



CONVENTIONAL BONDS

Conventional Issues
ISIN
Amount
Launch Date
Maturity Date
Coupon
Rate (all-in)
Spread vs OLO (all-in)

WALLOO 0.050% 06/22/2025	WALLOO 0.650% 01/16/2051	WALLOO 0.500% 06/22/2037	WALLOO 1.250% 06/22/2071	WALLOO 0.375% 10/22/2031	WALLOO 1.375% 04/06/2032	WALLOO 2.875% 01/14/2038
2025 Bond (5 year)	2051 Bond (30 year)	2037 Bond (16 year)	2071 Bond (50 year)	2031 Bond (10 year)	2032 Bond (10 year)	2038 Bond (15 year)
BE0002708890	BE0002754357	BE0002778596	BE0002779602	BE0002816974	BE0002849306	BE0002877588
€ 1 000 million	€ 1 000 million	€ 700 million	€ 500 million	€ 1 000 million	€ 1 000 million	€ 1 000 million
28 th May 2020	25 th Nov. 2020	10 th March 2021	10 th March 2021	30 th June 2021	30 th March 2022	7 th Sep. 2022
22 nd June 2025	16 th Jan. 2051	22 nd June 2037	22 nd June 2071	22 nd Oct. 2031	6 th April 2032	14 th Jan. 2038
0.050%	0.650%	0.500%	1.250%	0.375%	1.375%	2.875%
0.061%	0.703%	0.629%	1.261%	0.405%	1.478%	2.937%
OLO + 43.00 bps	OLO + 38.00 bps	OLO + 32.5 bps	OLO + 35.0 bps	OLO + 29.00 bps	OLO + 34.9 bps	OLO + 40.6 bps
Total in 2020 : € 2 000 million Total in 202			tal in 2021 : € 2 200 milli	ion	Total in 2022 :	€ 2 000 million

Debt Cell Walloon Region – Contact details







DEVEUX Etienne	Managing Expert	+32 473 54 27 86	etienne.deveux@wfe.wallonie.be
BONAVENTURE Melvin	Front office	+32 498 25 65 06	melvin.bonaventure@wfe.wallonie.be
WALCH Arnaud	Middle office	+32 474 13 42 30	arnaud.walch@wfe.wallonie.be
QUOIBION Valérian	Middle office	+32 479 99 40 06	valerian.quoibion@wfe.wallonie.be
MAASKANT Serge	Back office	+32 475 59 30 45	serge.maaskant@wfe.wallonie.be
ZEGBE-YAWUZA Tino	Back office / Legal	+32 479 88 16 76	tino.zegbeyawuza@wfe.wallonie.be
POLIART Vincent	Support office	+31 484 62 82 75	vincent.poliart@wfe.wallonie.be



https://finances.wallonie.be/en/accueil-entreprises/finances-wallonnes.html

DISCLAIMER



This presentation has been prepared by Région wallonne for informational and background purposes only, and is subject to change, updating, completion or revision without notice at the discretion of Région wallonne and any information contained therein may change materially. No person is under any obligation to update or keep current the information contained herein and any opinions expressed in relation thereto are subject to change without notice (including the forward looking statements).

In this document, references to "presentation" mean this document, any oral presentation, the question and answer session and any written or oral material discussed or distributed in this context. The presentation comprises written material/slides which provide information on Région wallonne.

Although the information in this presentation has been obtained from sources which Région wallonne believes to be reliable, Région wallonne and its representatives do not expressly or impliedly represent or warrant its accuracy, fairness, completeness of reasonableness and such information may be incomplete or condensed. No reliance should be placed on the fairness, accuracy, completeness or correctness of, the information or opinions contained herein. Due to rounding, numbers presented in these materials may not add up precisely to the totals provided and percentages may not exactly reflect the absolute figures.

This investor presentation contains certain statements which may constitute "forward-looking statements" based on current beliefs and expectations about future events. These statements are not guarantees or predictions of future performance, and are notably subject to risks, assumptions, uncertainties, and changes in economic conditions globally. Therefore, actual results or developments may materially differ from those expressed or suggested in the statements contained in this presentation. Any forward-looking statement contained in this presentation speaks as of the date of this presentation. Région wallonne and its representatives expressly disclaim any obligation or undertaking to revise or update any of these statements or any information contained herein in light of new information or future events.

Région wallonne and its representatives will not accept any liability (in negligence or otherwise) what so ever for any loss arising, directly or indirectly, from the use of this presentation or the information provided in this presentation or otherwise arising in connection with this presentation.

This presentation does not form the basis of, and should not be relied on in connection with, any contract to purchase or subscribe for any securities of the Région wallonne. Any decision to invest in the securities of the Région wallonne in the framework of an offering must be based on your own research in respect of Région wallonne, any prospectus or offering circular (or memorandum) and information included by reference therein, including, but not limited to, the associated benefits and risks thereof, as well as the conditions of the placement. Investors must themselves assess, together with their advisors whether securities of Région wallonne are suitable for them, considering their personal income and financial situation. In case of doubt with respect to the risks involved in purchasing such securities, investors must abstain from investing.

This presentation does not constitute any form of financial opinion or recommendation or investment advice. This presentation is for preliminary informational purposes only and does not constitute or form part of an offer or invitation to proceed to an acquisition of or subscription for the securities of Région wallonne and no part of it shall form the basis of or be relied upon in connection with any contract or commitment whatsoever. Any offer of securities, if made, will be made by means of a prospectus or offering circular (or memorandum) which would contain material information not contained herein, and which shall supersede and replace these materials and the information herein in its entirety. Investors should not subscribe for any securities unless they receive such a prospectus or offering circular (or memorandum), which they should carefully review, conduct such investigations as they deem necessary and consult their own financial, legal, accounting, regulatory and tax advisors in order to make an independent determination of the suitability and consequences of an investment in the securities of Région wallonne.

Without limiting the foregoing, this presentation does not constitute an offer or invitation to proceed to an acquisition of or subscription for the securities of Région wallonne in the United States or in any other jurisdiction where such offer or invitation is not allowed without registration or qualification under the applicable legislation of the relevant jurisdiction, or where such offer or invitation does not meet the required conditions under the applicable legislation of the relevant jurisdiction. The securities referred to herein have not been, and will not be, registered under the Securities Act of 1933, as amended, or the securities laws of any state of the U.S. or other jurisdiction and may not be offered or sold within the United States or to, or for the account or benefit of, U.S. persons (as defined in Regulation S under the Securities Act) except pursuant to an exemption from, or in a transaction not subject to, the registration requirements of the Securities Act and applicable state or local securities laws.

This presentation is being submitted to selected recipients only and neither this presentation nor any other offering materials may be distributed, published or made available to the public in Belgium. This presentation may not be reproduced or passed on (in whole or in part) to any other person than the selected recipients. Neither this presentation nor any offering materials may be used in relation to any investment service in Belgium unless all conditions of Directive 2014/65/EU, as implemented in Belgium, are satisfied. Neither this presentation nor any offering materials can be used to publicly solicit, provide advice or information to, or otherwise provoke requests from, the public in Belgium in relation to the offering. Any offering in Belgium is made exclusively on a private basis in accordance with Article 2 of Regulation (EU) 2017/1129 on the prospectus to be published when securities are offered to the public or admitted to trading on a regulated market.

This presentation is not intended for distribution to, or use by, any person or entity in any jurisdiction or country where such distribution, publication, availability or use would be contrary to law or regulation or which would require any registration or licensing within such jurisdiction or country. Any failure to comply with these restrictions may constitute a violation of such laws or regulations. The distribution of this presentation in other jurisdictions than Belgium, may be restricted by laws or regulations applicable in such jurisdictions. All persons in possession of this presentation must inform themselves about, and comply with, any such restrictions.

A security rating is not a recommendation to buy, sell or hold securities and may be subject to suspension, reduction or withdrawal at any time by the assigning rating agency.

[In the context of Région wallonne EMTN Programme: Full information on Région wallonne and the offer of any security issued by it in the context of the EMTN Programme is only available in the Offering Circular and the documents incorporated by reference therein].

By participating in this presentation or by accepting any copy of the materials presented, you irrevocably agree to be bound by all of the foregoing limitations.